

# Overview:

**Dungeon & Kingdom** is a refreshing 2-4 players tactical card game played in half an hour. The game constantly push the players' card arrays to the 7-card limit. Meanwhile, players need to find the perfect point of time to maximize their advantage using the game's unique **Cutting Mechanism** to divide their array into Dungeon and Kingdom.

In the Kingdom the Adventurers fight off Monsters and gain Victory Points. In the Dungeon they perform a wide variety of rules-breaking Hero's Deed combos!

# **Components:**

**18 Monster Cards** (3 cards for each Monster. Each of the 3 cards is printed with a 4, 7 or 12 Victory Point symbol respectively)



#### **70 Adventurer Cards**



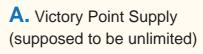
#### **52 Victory Point Tokens**



# Setup:

# The Common Area

- A. Put all Victory Point Tokens in a pile accessible for everyone.
- B. Shuffle all the Monster Cards and Adventurer Cards together to form a single draw deck.
- C. Draw 9 cards from the deck to create a 3 x 3 card matrix in the middle of the table.



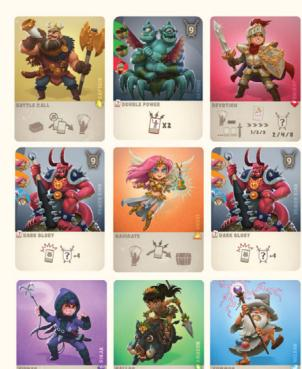


B. Draw Deck & Discard Space



Discarded Cards Here (face up pile, everyone can check)

### C. The Card Matrix



# **Each Player's Personal Area**

- D,E,F are empty space you Reserve for cards. No cards are there at the begining of the game.
- **G** is the starting Victory Points in your Reserve (prepared for the potential need in the Aftermath Phase).
- D. Your Array (7 slots for queueing cards from left to right).



E. Monster Graveyard







# **Card layout**

**Adventurer Card** 





- 1 Color of the card (orange and grey here).
- 2 Name of the character.
- 3 Name & iconic description of the card's ability.
- 4 Adventurers required to defeat the Monster.
- 5 The Victory Points you gain when you defeat this Monster.
- 6 A reminder of the color of Gem this Adventurer will discover.
- A reminder that you need a "controlling" Adventurer" to activate this Monster's ability.



The Princess is one of the Adventurer Cards, but she is different. Briefly speaking, her color is considered wild in Cut Array and **Discover Gems**. She also can turn a Combating Adventurer Card into a wild card. Learn more in the appendix.

# The Flow of the Game:

Start from a randomly chosen start player, in clockwise direction, each player take one turn after one another, until the end game trigger happens.

# **Each Turn:**



## **Refill Phase**

(Mandatory but not always needed):

Examine the Card Matrix. If any rows or columns in it is empty, draw cards and refill them (only the empty rows / columns, not the whole matrix).

### **EXAMPLE**



#### **Action Phase**

(Mandatory):

- 1 Take 1 card from the Card Matrix, and then
- 2 with this new card, take one of the following three actions:

#### A. Queue Up:

Prerequisite: there are already 0-6 cards in your Array.

To queue up, add the new card to your Array, in the leftmost empty slot.

#### Remarks:

- 1) you do this to build up your substance for the "Cut Array" action.
- 2) 7 cards is the upper limit in your array in the Action Phase. In the Dungeon & Kingdom Phase, this limit does not apply (e.g. some card abilities may add cards to your Kingdom or Dungeon).

#### B. Cut Array:

Prerequisite: there are already 1-7 cards in your Array

Use the new card to "cut" your Array. This will be explained in the "Cut Array in detail" section below.

Remark: this action is the "main dish" of the game. It triggers Victory Points scoring and other effects.

#### C. Dismiss:

Prerequisite: there are already 7 cards in your Array

If unfortunately there are already 7 cards in your Array, but you are unable to Cut Array, you'll need to discard the new card together with all 7 cards in your Array.

Remark: this action is disadvantageous to you and should be avoided.

# **Cut Array in detail**

The Cut Array action divides your Array of cards into left and right, Kingdom and Dungeon. And then you will resolve the Kingdom and Dungeon each in their own way.

Every card has a color. A color matching between the new card and an existing card in your Array determines the point at which your Array is devided.



White

(Wild Color)





Orange



Yellow







Grev (All Monsters are Grev.)

When you cut your Array:

1 Look at the color of your new card.

Red

- Choose a card in your Array that is in the same color as the new card.
- Obecide the cutting line either on the left or right of the chosen card in your Array.
- 1 Now, for visual distinction, move the cards on the left and the right apart to divide them into Kingdom and Dungeon, each of which will be resolved in their own way in the next phase.
- 5 If the new card is an Adventurer Card, put it into your Treasury to become a Gem (face up, tapped sideways). If it is a Monster Card, put it in your Monster Graveyard.

Remark: if the new card cannot match the color with any of your existing card, you cannot perform the Cut Array action.

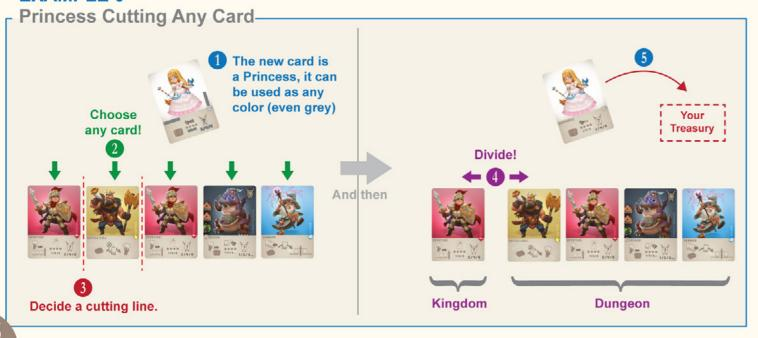
#### **EXAMPLE 1**



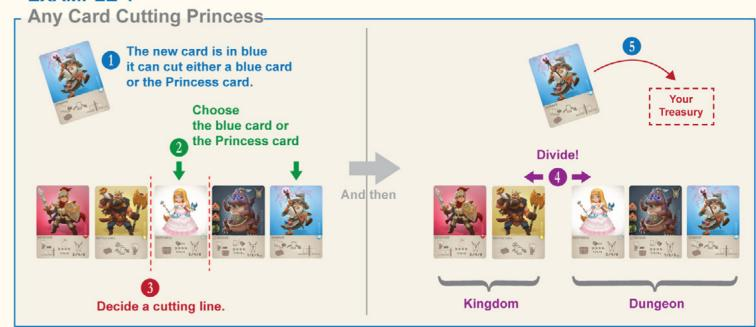
### **EXAMPLE 2**



#### **EXAMPLE 3**



#### **EXAMPLE 4**



# **Dungeon & Kingdom Phase**

(Only if you choose the Cut Array action. If so, this phase is mandatory)

Now you have divided your Array into left and right, Kingdom and Dungeon.

In the Kindom, your Adventurers will fight the Monsters, defeat them to gain Victory Points. In the Dungeon, your Adventurers can choose to 1) use their own abilities 2) control and activate the ability of the Monsters there.

You can resolve the cards in the Kingdom or Dungeon in any order (e.g. you can resolve some cards in the Dungeon, and then resolve some in the Kingdom, then back to resolve the Dungeon, then the Kingdom...).

In most cases resolving the Dungeon first is more smooth in operation, but in some cases, to maximize the advantage, you may need to go back and forth.

#### **Resolving the Kingdom:**

In the Kingdom the Adventurers fight Monsters!

On the left of each Monster Card, there is a column of Adventurer icons. They represent the Adventurer Cards you need to discard in order to defeat the Monster.

If there are copies of the depicted **Adventurer Cards** in **your hand and/or Kingdom**, you are capable of, and **may** decide on, defeating that Monster.

#### **Steps for defeating a Monster:**

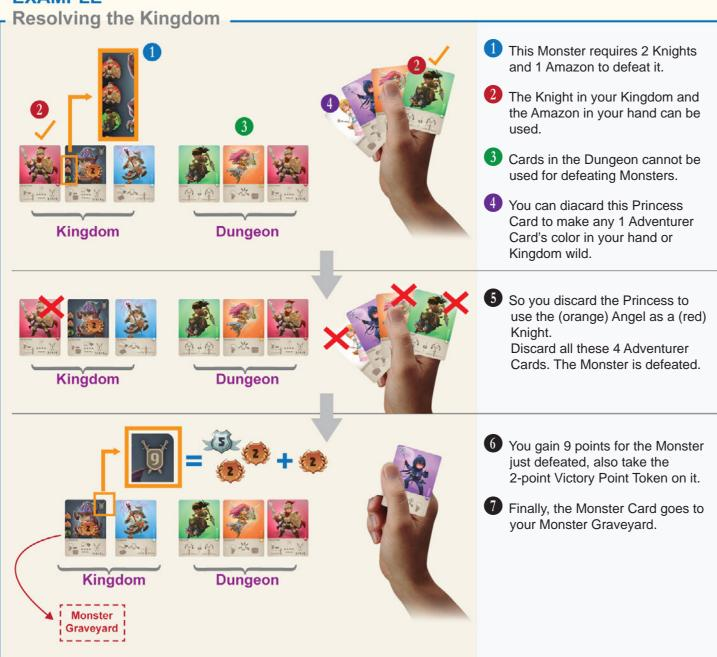
- 1 For each icon on the Monster Card, discard one Adventurer Card that matches it (either from your hand or Kingdom),
- 2 Take the Victory Points depicted on the Monster Card's top-right corner, plus any Victory Points on this card (they were placed there last turn when the Monsters were not defeated. This will be explained later in the Aftermath phase).
- 3 Put the defeated Monster in your Monster Graveyard.

You can defeat multiple Monsters in your Kingdom in a turn, as long as you have the Adventurer Cards required.

#### Reminder:

- 1) Remember cards in the Dungeon **do not** participate in this step.
- 2) In defeating Monsters, you can **discard a Princess Card** in your hand or Kingdom to **make the color of an Adventurer Card being used wild** (i.e. use it as any color). The number of Princess Cards allowed to use is **unlimited**.

#### **EXAMPLE**



#### **Resolving the Dungeon:**

Each card in the Dungeon may take the following actions:

If it is an Adventurer Card - Perform Heroic Deed

**Discard** this Adventurer Card, and use its ability (represented icongraphically at the lower part of the card).

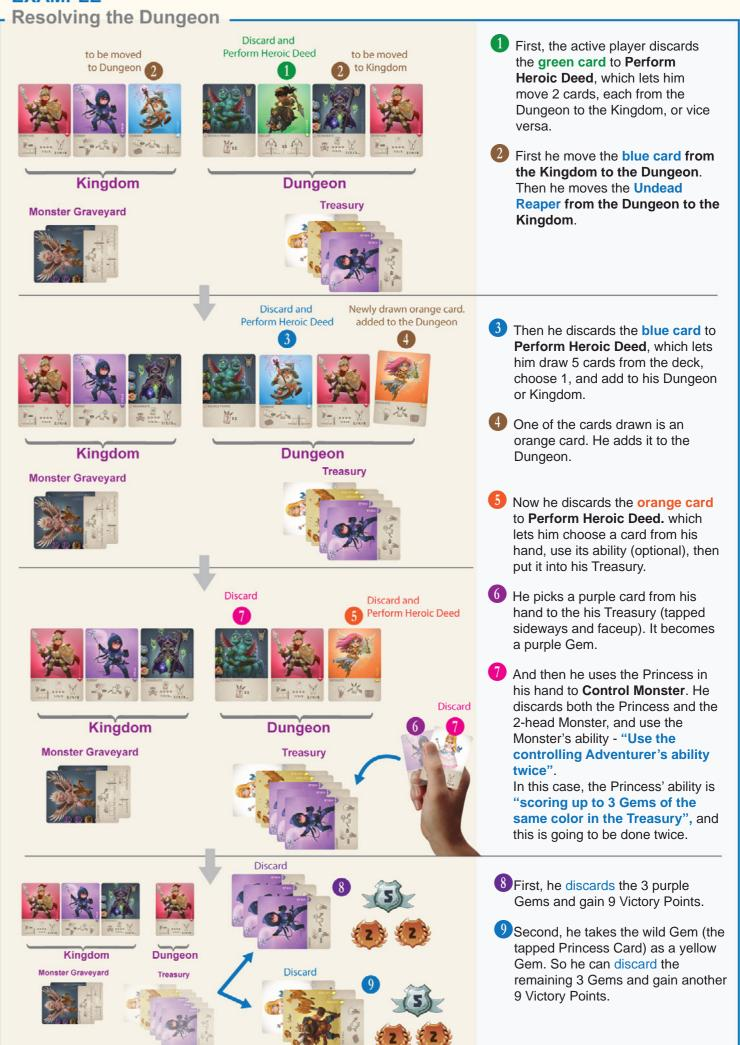
If it is a Monster Card - Control Monster

Choose 1 Adventurer Card in your hand or in your Dungeon, discard it together with this Monster Card (If there are any Victory Point Tokens on the Monster Card, take them into your Reserve). Then, use the Monster's ability (represented icongraphically at the lower part of the card).

#### Remarks:

- 1. The Adventurer icons on the left of the Monster Card is irrelevent when resolving the Dungeon.
- 2. The Princess Card's wild color attribute is irrelevent when resolving the Dungeon.

#### **EXAMPLE**



9

## **Aftermath Phase**

Now the Dungeon and the Kingdom have been resolved. Some Adventurers or Monsters may still remain in your array. They will be dealt with in this phase. All the following steps are **mandatory**:

#### **Adventurers' Return**

Now, all the remaining Adventurers in **your Kingdom** goes into **your hand**. After that, if there are more than 7 cards in your hand, discard down to 7.

Then, all the remaining Adventurers in **your Dungeon** goes into **your Treasury** (tapped sideways, face up) . Your Treasury is open information, all your opponents can see them.

#### **Monsters Leaving**

Now, the boundary between Dungeon and Kingdom disappears.

In your Array, identify all the Monster Cards with Victory Point Tokens on them (which were captured from your Reserve last turn when you did not defeat it). Discard all of them (cards and tokens together).

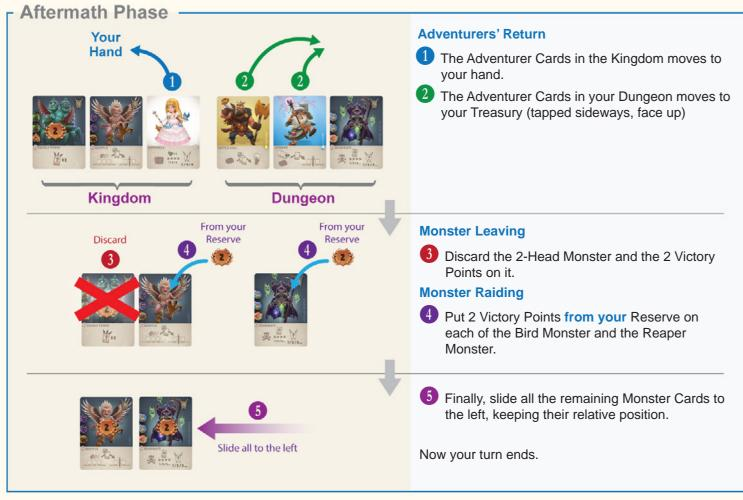
#### **Monsters Raiding**

Now every remaining Monster in your Array will capture 2 Victory Points from you. Take Victory Point Tokens from your own Reserve, place 2 points on each of these Monster Cards (you are always free to exchange Victory Point Tokens with the general supply). These points will return to you if you successfully defeat the Monsters in your next turn.

In case you do not have enough Victory Points to be captured, you decide the Moster Cards to which the Victory Points are assigned to. Discard those that have not been assigned Victory Points.

Finally, slide all the remaining Monster Cards in your Array to the left, keeping their relative position in the queue, so that there is no empty space between them. They become your normal Array now. Your turn is over.

## **EXAMPLE**



# **End Game:**

#### **End Game Trigger**

In the **Refill Phase** of any player's turn, if the **draw deck is depleted**, the **end game is triggered** (At this point it is likely that there will not be enough cards to refill all the necessary slots in the Matrix. If so, just refill as many as possible).

Then the game continues as usually, except from next turn on, skip the Refill Phase.

In any player's turn, if **the last card in the Matrix is drawn**, it is the last turn of the game. After this turn, everyone proceeds to End Game Scoring.

In case any card's ability (e.g. the Wizard or the Captain's ability) calls for interactions with the draw deck, shuffle the discard pile to form a new deck for use (but this new deck will not be used to refill).

#### **End Game Scoring**

Each player sums up the number of remaining cards in their **hand**, **Array** and **Treasury**. Gain 1 Victory Point for every 2 of these cards.

Each Player then adds up all their Victory Points. The one with the most points wins. If there is a tie, all the tied players share the victory.

# **Characters' Abilities**



## **Princess - Happiness**

Discard 1, 2 or 3 Gems in your Treasury, and gain 2, 5 or 9 Victory Points.

A white gem (tapped Princess Card) in the Treasury is taken as any color you want

The Princess is one of the Adventurer Cards, but she is different in some ways:

- 1 In Cutting Array, she can be seen as any color, either when being used to cut the Array, or when being cut.
- When she is tapped face up in the Treasury as a Gem, she can be seen as any color at the moment of scoring.
- 3 In **Defeating Monsters**, in your hand or Kingdom, you can **discard a Princess Card** and **use an Adventurer Card** (this card can even be another Princess Card) **as any color**. The number of Pricess Cards allowed to be used in a turn is unlimited.

Except the above, the Princess works exactly the same as other Adventurers.

The Princess was born to love beautiful things, in particular the glamourous gems.



# **Knight - Valor**

Gain 2 more Victory Points for **one of** the Monsters you defeated this turn.

1 defeated Monster can only be the target of 1 Demon King's or 1 Knight's effect.

The Knight is renowned for his devotion to the Kingdom. Folk songs are sung across the realm praising his bravery and righteousness.



# **Angel - Navigate**

Choose a card from your hand, Kingdom or Dungeon, use its power (optional) and then put it in your Treasury (it becomes a Gem).

The Angel uses her flying talent to help adventurers get to mysterious places with powerful magic, enabling them to use their special powers or take precious Gems back to the Kingdom.



### **Captain - Battle Call**

Draw 3 cards from the deck to your hand (they cannot be Monster Cards. If a Monster Card is drawn, put it back into the deck, shuffle briefly, and draw a new one.) You can immediately use these cards as usual.

The Captain blows his giant horn to call upon heroes from all around the universe to the castle to combat the Monsters.



## **Warrior - Gallop**

Perform up to twice:

Move a card from your Kingdom to your Dungeon, or vice versa.

The Amazon Warrior rides on a fierce battling boar to take heroes back and forth between the kingdom and the dungeon.



#### **Wizard - Summon**

Draw 5 cards from the deck, look at them secretly and choose 1, put it in your Kingdom or Dungeon and immediately use it as usual (The 7 cards limit in the Action Phase does not apply in this phase).

**Important:** Put the 4 unchosen cards to the bottom of the draw deck.

The Wizard uses his magical powers to summon powerful support from other planes with a flash of lightening.



## Ninja - Kidnap

From the hand of an **opponent** with the largest hand size (yourself not included, and if multiple opponents tie for largest hand size, you choose one), secretly look at them and take 1 card into your hand.

You can immediately use this newly acquired card as usual.

The Ninja from the Orient infiltrates into the fortresses of other kingdoms unnoticed and "invites" their heroes to assist you.



#### **Orthos - Double Power**

Use the Controlling Adventurer's ability twice.

Whenever the ability of an Adventurer Card being doubled up calls for discarding cards for effects (e.g. discard Gems to gain Victory Points), the cards discarded in the first activation is **not** deemed available for the second activation.

The Orthos is a pair of conjoined twin monsters. They look stupid but in fact are smart and fast in replicating the abilities of the heroes they encounter, twice!



## **Demon King - Dark Glory**

Gain 4 more Victory Points for **one of** the Monsters you defeated this turn.

1 defeated Monster can only be the target of 1 Demon King's or 1 Knight's effect.

The Demon King is absolutely evil and arrogant. However, if you can impress him with your power, he will recognise your valor and strength even if you defeat his men.



## **Hungry Dragon - Devour**

You choose a color of Gem. Discard all the Gems of this color in every player's Treasury (including yours), and you score 1 Victory Point for each of these Gems.

You can decide to take the wild Gems (the tapped Princess Cards) as the chosen color or not. This decision applies to everyone's Treasury (including yours).

The Hungry Dragon is obese and greedy. He plunders around, keeps his loot in a pouch on his belly and eats non-stoppingly. He loves to gobble up gems, and often devours the treasure's owners along obliviously.



# **Harpy - Grapple**

Take an Adventurer Card from any opponent's Array, and put it in your Kingdom or Dungeon.

You can immediately use it to attack Monsters or activate its ability as usual. (The 7 cards limit in the Action Phase does not apply in this phase.) If this causes an empty slot in your opponent's Array, he has to slide his cards to fill up the slot.

The Harpy is ferocious and agile. However if you manage to ride on his back to grab him by the throat, he will be at your mercy. You can then order him to use his powerful claws to capture heroes from afar to assist you.

11



### **Giant Robot - Conquer**

Use your Adventurers (as usual, from your Kingdom or hand) to attack a Monster in any opponent's Array. Use one fewer Adventurer than required. You gain Victory Points from the defeated Monter and take any Victory Point Tokens on it. Put the Monster Card in your Monster Graveyard.

If this causes an empty slot in your opponent's Array, he has to slide his cards to fill up the slot.

The Giant Robot is a steel warrior of unknown origin, powered by magical energy. Step into its cockpit and you can control this gigantic castle-like machine as it speeds towards your allies' lands to fight off monsters for them.



# **Undead Reaper - Requiem**

Discard any Monster Cards in your Monster Graveyard (including those defeated this turn), gain 1 Victory Point for each of these cards.

The Undead Reaper is the ruler of the Monsters' destiny. Even the mightiest monsters cannot escape the Reaper's call. If you can persuade him to sing a requiem for the defeated monsters, their unsettled souls will be dispelled and finally rest in peace.



# **Icongraphy**



Move a card from A to B



The Draw Deck



An Opponent



Every player including me



Discard different number of items for scoring



Gain Victory Points according to number of items discarded.



Kingdom & Dungeon



Your Kingdom



Your Dungeon



Your Monster Graveyard



Your Treasury



A Gem (i.e. a tapped Adventurer Card in the Treasury)



Your Array



An opponent's Array



Your hand of cards



An opponent's hand of cards.



The hand of cards with the largest size among opponents.



A Card



Secretly look at 5 cards.

Using a card's ability

**Defeating Monster** 

This card cannot be

a Monster Card.

A Monster Card



An Adventurer Card



A controlling Adventurer



Adventurer Cards

